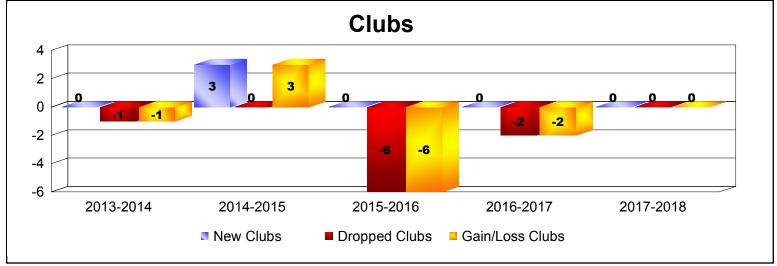
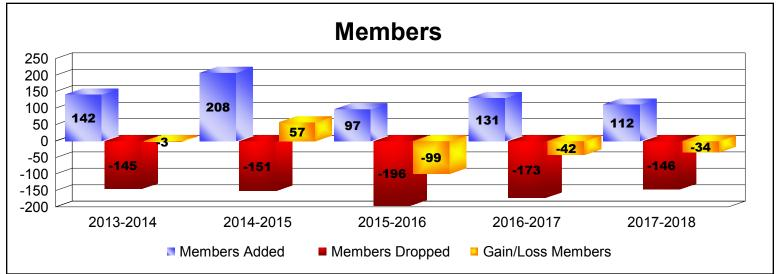
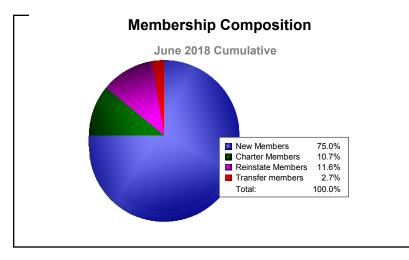
District 34 A

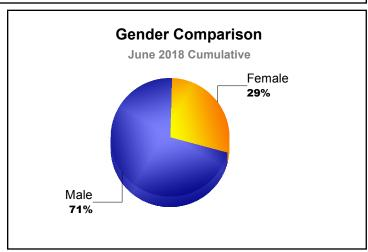
As of June 2018 Cumulative

Year	New Clubs	Dropped Clubs	Gain/ Loss Clubs	New Members	Charter Members	Reinstate Members	Transfer Members	Total Member Added	Total Members Dropped	Gain/ Loss Members
2013-2014	0	-1	-1	127	3	4	8	142	-145	-3
2014-2015	3	0	3	115	74	11	8	208	-151	57
2015-2016	0	-6	-6	89	2	4	2	97	-196	-99
2016-2017	0	-2	-2	122	3	5	1	131	-173	-42
2017-2018	0	0	0	84	12	13	3	112	-146	-34
Average	1	-2	-1	107	19	7	4	138	-162	-24









MBR0065 Page 1 of 1 8/27/2018 9:24:33AM